

REET 1 Funded Projects-Parks & Recreation

- Tahoma Cemetery Security Upgrades
- Tahoma Cemetery Irrigation pump and vault
- Lions Pool Dehumidifier
- Washington Fruit Community Center (WFCC) Roof & HVAC System
- Pedestrian Bridge- West Valley Community Park

► Elks Park Irrigation pump/filter replacement









REET 1 Funded Projects- City Hall


- Human Resources security counter and door
- Indoor LED Light upgrade for all City Hall
- Elevator Replacement Project
- New Sump pumps in BOA building
- Parking lot improvements
- Chiller control repairs
- BOA repairs and security install






REET 1 Funded Projects- Public Works

- All Lights- inside and outside, converted to LED
- Replacement of HVAC system on Building 4
- Security upgrades to Equipment Rental due to theft
- Replacement of metal exterior doors for Building 5






REET 1 Budget

2022 Estimated Year-End	2023 Projected Budget	% Change 2022 to 2023	2024 Projected Budget	% Change 2023 to 2024
\$ 4,114	\$ 2,524	(38.6)%	\$ 2,676	6.0 %
1,468,000	3,140,000	113.9 %	2,774,000	(11.7)%
59,225	60,965	2.9 %	62,757	2.9 %
25,223	23,483	(6.9)%	21,691	(7.6)%
617,895	549,664	(11.0)%	399,664	(27.3)%
\$ 2,174,457	\$ 3,776,636	73.7 %	\$ 3,260,788	(13.7)%
	Estimated Year-End \$ 4,114 1,468,000 59,225 25,223 617,895	Estimated Year-End Budget \$ 4,114 \$ 2,524 1,468,000 3,140,000 59,225 60,965 25,223 23,483 617,895 549,664	Estimated Year-End Projected Budget 2022 to 2023 \$ 4,114 \$ 2,524 (38.6)% 1,468,000 3,140,000 113.9 % 59,225 60,965 2.9 % 25,223 23,483 (6.9)% 617,895 549,664 (11.0)%	Estimated Year-End Projected Budget 2022 to 2023 Projected Budget \$ 4,114 \$ 2,524 (38.6)% \$ 2,676 1,468,000 3,140,000 113.9 % 2,774,000 59,225 60,965 2.9 % 62,757 25,223 23,483 (6.9)% 21,691 617,895 549,664 (11.0)% 399,664


REET 2 Funded Projects

- ▶ Grind & Overlay at Mead Ave. from Fair Ave. to 18th St.
- Grind & Overlay at Intersections at the following locations:
 - → 3rd Ave/Nob Hill
 - ▶ 17th Ave/Summitview
 - ▶ 18th Ave/Summitview
- Complete tear out & overlay projects:
 - ▶ Yakima Ave. between 10th and 12th Ave.
 - ▶ 48th Ave. south of Nob Hill to the Randall Park entranceway
- ▶ Chip Seal approximately 21 lane miles
 - ▶ East of N. 1st St. to I-82 and north of F St. to I St.
 - ▶ Washington Ave. to Nob Hill Blvd. from 64th Ave. to 75th Ave.



REET 2 Funded Projects


- Completed 12 Traffic Signal Head Upgrades
- Opticom System Updates to Processor cards and signal detectors to 6 intersections
- Completed 2 Battery backup signal cabinets
- Completed 1 External battery backup



REET 2 Budget


Expenditures by Object	2022 Estimated Year-End	2023 Projected Budget	% Change 2022 to 2023	2024 Projected Budget	% Change 2023 to 2024
Operating Supplies	\$ 350,000	\$ 250,000	(28.6)%	\$ 250,000	— %
Professional Services & Charges	55,487	4,342	(92.2)%	4,603	6.0 %
Capital Projects	1,315,000	1,255,000	(4.6)%	1,255,000	— %
Debt Service - Principal	165,100	165,100	— %	165,100	— %
Debt Service - Interest	5,779	4,953	(14.3)%	4,128	(16.7)%
Transfers	330,553	200,000	(39.5)%	200,000	— %
Total Expenditures	\$ 2,221,919	\$ 1,879,395	(15.4)%	\$ 1,878,831	— %

Questions?



Clean City Program

Scott Schafer- Public Works Director



Clean City Program

Addressing the chronic blight plaguing the City of Yakima

Main Objectives

- ▶ Visual blight (trash, graffiti, dangerous buildings, abandoned vehicles, etc.)
- Unscheduled collection of waste and litter from the City's public areas/thoroughfares
- Expedite the clean-up of illegal dumps
- Clean up homeless encampments
- Support Yakima Police Department officers in unlawful camping enforcement
- Provide coordination with neighborhoods for annual clean-up events
- Create educational components
- Engage with community partners and volunteers




Clean City Team

- Public Works
 - Public Works Administration
 - ▶ Refuse
 - Streets & Traffic
 - ▶ Parks & Recreation
- Codes Administration
- City Legal
- Yakima Police Department











Graffiti Abatement






Homeless Encampments



Illegal Dumps



Dangerous Buildings




Junk/Abandoned Vehicles



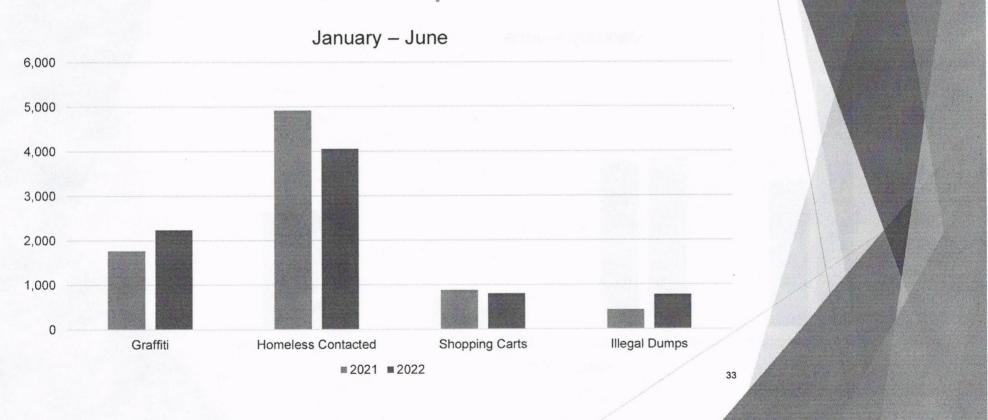
Community Cleanups

2021 Results

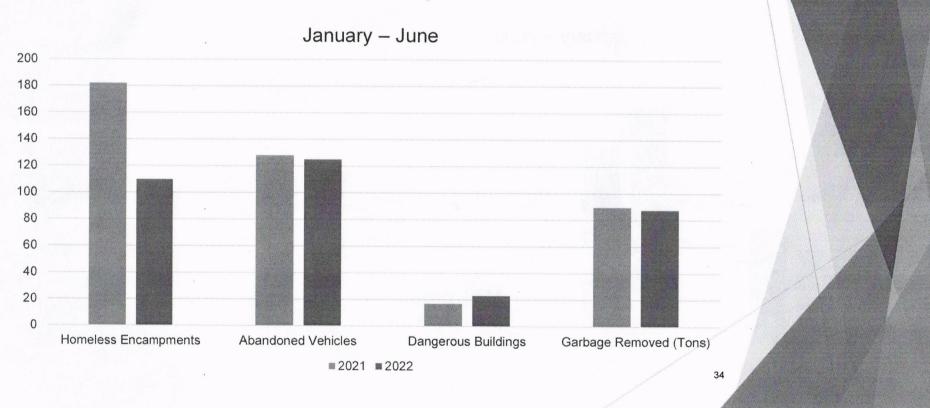
- ► Graffiti incidents abated = 3,321
- ► Homeless contacted = 9,121
- ► Shopping carts removed = 1,869
- ▶ Illegal dumps cleared = 1,264
- ► Homeless encampments = 352
- ► Abandoned vehicles = 152
- ▶ Dangerous buildings = 22
- ▶ Tons of garbage removed = 183.33



2021 vs. 2022 6-Month Comparison



2021 vs. 2022 6-Month Comparison



The illegal dumping of tires is a concern.....



1,433 tires were removed in 2021

So far this year, there have already been 1,365 tires removed

2022 Accomplishments

Expansion of the Clean City Program


- ▶ Increase funding (Refuse in-lieu tax)
 - ▶ Increase Police Presence
 - ► Additional Solid Waste Compliance Officer
 - ▶ Addition of a Code Compliance Project Coordinator
 - ► Addition of an Attorney
 - ▶ Addition of Equipment Route Assistant



2023 & 2024 Goals

- ▶ Increase reserve level within the program
- ▶ Increase response times
- ► Reduce the overall number of incidents


 Less blight = Success



Clean City Budget

Expenditures by Object	2022 Estimated Year-End	2023 Projected Budget	% Change 2022 to 2023	2024 Projected Budget	% Change 2023 to 2024
100 Salaries & Wages	\$ 315,081 \$	367,500	17%	\$ 382,315	4%
200 Personnel Benefits	 155,016	135,282	(12.7)%	139,599	3.2 %
Sub-Total Salaries & Benefits	470,097	502,782	7.0 %	521,914	3.8 %
300 Operating Supplies	42,500	40,000	(5.9)%	40,000	— %
400 Professional Services & Charges	139,030	200,193	44.0 %	204,400	2.1 %
600 Capital Projects	_	5,000	n/a	5,000	— %
Total Expenditures	\$ 651,627 \$	747,975	14.8 %	\$ 771.314	3.1 %

Questions?



Solid Waste & Recycling Division

Leo Cruz-Acting Solid Waste & Recycling Manager